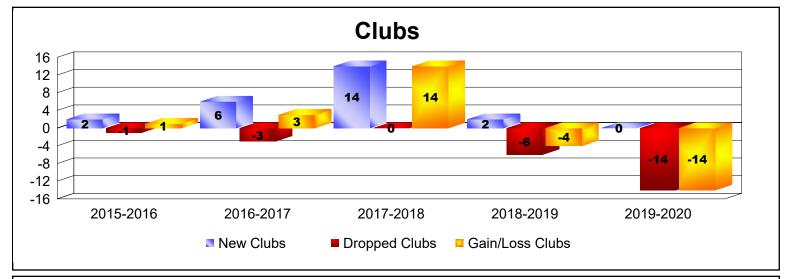
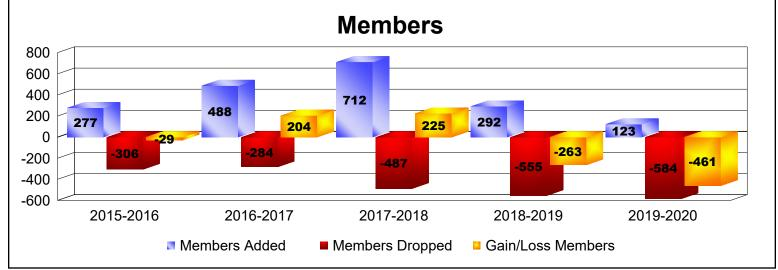
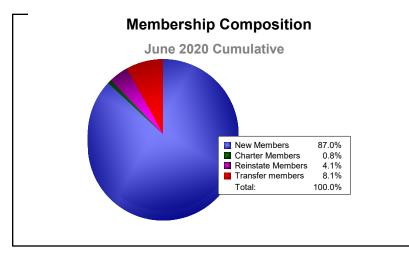
District O 2

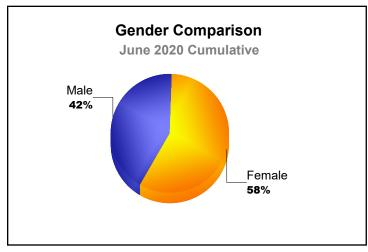
As of June 2020 Cumulative

Year	New Clubs	Dropped Clubs	Gain/ Loss Clubs	New Members	Charter Members	Reinstate Members	Transfer Members	Total Member Added	Total Members Dropped	Gain/ Loss Members
2015-2016	2	-1	1	211	44	15	7	277	-306	-29
2016-2017	6	-3	3	329	143	3	13	488	-284	204
2017-2018	14	0	14	340	366	4	2	712	-487	225
2018-2019	2	-6	-4	224	57	5	6	292	-555	-263
2019-2020	0	-14	-14	107	1	5	10	123	-584	-461
Average	5	-5	0	242	122	6	8	378	-443	-65









MBR0065 Page 1 of 1 7/7/2020 3:39:01AM